

A Super Convenience Sample

Convenience samples play an indispensable role in social science: Essential chapters in the history of empirical research are based on surveying and observing students, their families, and friends. In the Internet age, users of social network sites joined the canon of easily available subjects. Such samples are beneficial whenever the study design does not require a sample representative for (typically) a country's population.

The SoSci Panel recruits its participants from samples surveyed in uncounted online studies. From such a disperse source of panelists, a super convenience sample emerges that cannot only outnumber traditional student samples, but exceeds them in heterogeneity regarding age, geographic and professional background, interests, etc.

The SoSci Panel's Uses

Lacking representativeness, the panel is useful in similar situations as convenience samples:

- · Qualitative research and pilot studies
- Research on general processes (e.g., perception)
- · Testing hypotheses in experimental settings

Providing extra heterogeneity and large availability, the SoSci Panel also offers some specific uses:

- Quasi-experimental settings (e.g., testing effects for interactions with age and gender)
- Huge experimental settings

No traditional Access Panel

Compared to a commercial panel, two differences are obvious: The SoSci Panel is free of charge and it does not provide any representativeness regarding demographic variables. But the most important difference may lie in participants' motivation.

Commercial panels' participants join under the promise of getting paid for completing questionnaires. Positive effects of uncontingent incentives on return rate in random samples are well known^{2,5} and research on data quality 3,4,9,14,15 shows only limited detrimental effects 7,12. This, however, cannot compensate for the lack of internationally published research regarding the effects of paying people for being available for surveys. Topic interest is one of the best predictors for data quality⁶ - and it is what motivates people to participate in the SoSci Panel and to accept invitations to specific surveys.

References

67(1), 139-147.

Solid Growth since 2009 - thanks to Thousands of Surveys

Panelists registered in

Source: Internal statistics SoSci Panel

Dec Jun

Survey Load Limits

2010

B=−.457*** −2,7% p. mai

Do regular survey invitation exhaust a

panel's participants? The SoSci Panel

limits survey load to 4 invitations per

between two invitations. Logistic regression of participation (10/2011-02/2012,

N=36,321 mails) shows a weak negative

within the last year and no effect of the

time lag when controlling for previous

survey participations ($R_1^2=9\%$, $R_2^2=14\%$).

CH

year and a minimum lag of 2 weeks

effect ($\Delta R^2 = 5\%$) of invitations sent

B=.000¹

2009

prev. participations

time since last mail

invitations

within last 12 months

5 0 0

Dec | Jun

B=1.260*** (p₀=22%) +17,0% per prev. part

Dec


2011

participation

the SoSci Panel

Dec Jun

2008




Source: Internal statistics SoSci Survey/Panel 01/2011-12/2011 ¹ Measured during 10/2011-01/2012

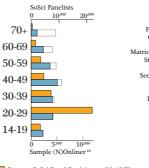
Female Online Research


Especially online convenience samples often report a surplus of women. Typically 55% to 70% of the participants are female^{eg. 8,11,13}. In the SoSci Panel 58% of the panelists disclosing their gender are


women (students: 63% female). Those who actually click ð survey links are 60% female (n=14,363 in 09/2011-02/2012), with significant deviations between different studies and questionnaire topics.

Demographic Margins









(N)Onliner Sample¹⁰ representing the German Population (N=30⁷¹⁸)
 Onliners¹⁰



Researcher Dominik Leiner

Population: 12/2007 D, 07/2011 A, 12/2010 CH

SoSci Panel Participants D/A/CH (N=51³¹⁸)

disclosing postal code (n=40⁵²⁸, 02/2012)
 Population (official statistics, scale 1:2400)

IfKW, LMU Munich +49(89)2180-9440



SoSci Panel Dominik Leiner

SoSci Survey www.soscisurvey.de

² Church, A. H. (1993). Estimating the effect of incentives on mail survey response rates: A meta-analysis. Public Opinion Quarterly, 57(1), 62–79.
³ Davern, M., Rockwood, T. H., Sherrod, R., & Campbell, S. (2003). Prepaid monetary incentives and data quality in face-to-face interviews. Public Opinion Quarterly, 57(1), 62–79. ⁵ Davern, M., Rockwood, T. H., Sherrod, R., & Campbell, S. (2003). Prepaid monetary incentives and data quality in face-to-face interviews. Public Opinion Quarterly, 67(1), 139–147.
 ⁶ Godwin, R. K. (1979). The Consequences of Large Monetary Incentives in Mail Surveys of Elites. Public Opinion Quarterly, 43(3), 378.
 ⁶ Göritz, A. S. (2006). Incentives in Web Studies: Methodological Issues and a Review. International Journal of Internet Science, 1(1), 58–70.
 ⁶ Groves, R. M., Couper, M. P., Presser, S., Singer, E., Tourangeau, R., Acosta, G. P., & Nelson, L. (2006). Experiments in producing nonresponse bias. Public Opinion Quarterly, 70(5), 730–736.
 ⁷ Hansen, R. A. (1980). A SelF Perception Interpretation of the Effect of Monetary and Nonmonetary Incentives on Mail Survey Respondent Behavior. Journal of Marketing Research, 17(1), 77–83.
 ⁸ Pagacharissi, Z., & Mendelson, A. (2011). Towards a new(er) sociability: uses, gratifications, and social capital on Facebook. In S. Papathanassopoulos (Ed.), Media perspectives for the 21st century (pp. 212–230). London: Routledge.
 ⁹ Petrolia, D. R., & Bhattacharjee, S. (2009). Revisiting incentive effects. Public Opinion Quarterly, 73(3), 537–550.
 ⁹ Petrolia, N. M., & Sagl, S. (2011). (Nolmier Atlas 2011): Eine Topographie des digitalen Grabens durch Deutschland: Königsdruck.
 ⁴¹ Quan-Haase, A., & Young, A. L. (2010). Uses and Gratifications of Social Media: A Comparison of Facebook and Instant Messaging. Bulletin of Science, Technology & Society, 30(5), 350–351.
 ¹⁵ Schneider, K. C., & Johnson, J. C. (1994). Link between Response-inducing Strategies and Uninformed Response. Marketing Intelligence & Planning, 12(1), 29–36.
 ¹⁵ Schneider, K. C., & Johnson, J. C. (1994). Link between Response-inducing Strategies and Uninformed Response. Marketing Intelligence & Planning, 12(1), 29–36.
 ¹⁵ Schneider, K. C., &